

MOON ONE

WITH DECORATIVE FRONT PANEL

Low noise and low power exhaust axial fan with air flow up to 85 m³/h suitable for use in Zone 1.



Air flow: up to 85 m³/h 24 l/s

Power:



from 8 W SFP: from 0.34 W/I/s



Noise level: from 26 dBA

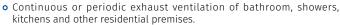


Features









- Wall and ceiling mounting.
- Modern design and aesthetic look.
- The casing, impeller and the front panel are made of high-quality and UV-resistant ABS plastic.
- Advanced 7-blade impeller aerodynamic profile provides even better performance and lower noise level.
- The fan outlet pipe incorporates specially designed air rectifiers to reduce air turbulence, noise level and increase air pressure.
- The fan is equipped with a specially designed backdraft damper to prevent back flow and heat losses during the fan standby.
- ullet Ventilation shaft mounting or connection to $oldsymbol{arnothing}$ 100 mm air ducts.

Motor 🗯



- Reliable motor with low energy demand.
- Designed for continuous operation and requires no maintenance.
- Equipped with overheating protection.
- Equipped with ball bearings.

Options







Model	Moon One 100			
Option	S	Т	TR	Н
Pull cord switch	•			
Turn-on delay timer			•	•
Turn-off delay timer		•	•	•
Humidity sensor				•

- o Turn-on delay timer
 - Turn-on delay time of 45 seconds.
- Turn-off delay timer
 - · Adjustable delay from 2 to 30 minutes.
- Humidity sensor
 - Humidity sensor activation threshold is adjustable from 60 % to 90 %.

Control

Manual:

- The fan is operated via a light switch (not included in the delivery set).
- The fan is operated via the built-in pull cord switch «S» (option).

Automatic

- By the MCD 60/0.3 electronic control unit. The control unit is supplied separately.
- By the timer (option). When the fan is turned on by the external switch, the turn-on delay timer is activated for 10 seconds up to 2 minutes. After the external switch is turned off, the fan keeps operating for a set turn-off delay time period, adjustable from 2 to 30 minutes.
- By the timer and the humidity sensor (option). If the humidity level in the room exceeds the set value (60–90 %), the fan switches on automatically and operates until the humidity level drops to the standard level. Then the fan continues operating within the time period according to the turn-off delay timer setting (from 2 to 30 minutes) and shuts down.



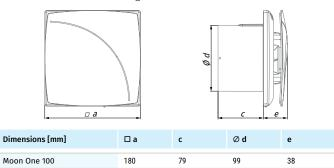


MOON ONE

WITH DECORATIVE FRONT PANEL

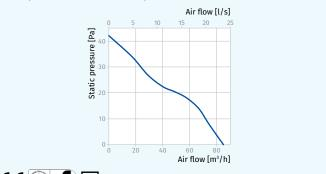
Overall dimensions and mounting

- The fan is installed directly into the ventilation shaft.
- Flexible duct connection is recommended in case of the remote ventilation shaft location. The air duct is connected to the fan exhaust spigot with a clamp.
- Fixation to the wall or ceiling with screws.



Designation key			
Moon One	100	(220-240V/60Hz)	Н
Model	Spigot diameter	Frequency 60 Hz	Option

Technical data Model Moon One 100 Voltage [V] 220-240 Frequency [Hz] 50 Power [W] Current [A] 0.05 RPM [min-1] 2100 Air flow [m³/h (l/s)] 85 (24) SFP [W/l/s] 0.34 Sound pressure level [dBA]* 26 Weight [kg] 0.51 * Sound pressure level measured in free space at a distance of 3 meters from the fan. Air flow [l/s]





Application example

